


#### The Book Belows To

In this book, everyone in the family will learn important lessons about how to be safer near the water. Being near the water can be a lot of fun, whether it is at the beach or near a pool. However, the most important thing is always to be safe.



Lifeguards watch over you while you swim at the pool and at the beach. Lifeguards want to protect you and help you stay cool this summer. By following these safety tips, you can have fun in the sun all summer long!





Never swim alone – always swim with a friend!

# Mora Sermbles

Unscramble the words below to have safe fun in the sun! The first one is done for you.











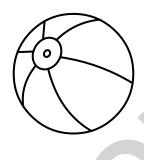



7. SVWEA


8. ARWET


9. YAETSF \_\_\_\_\_

10. ERESSNNCU \_\_\_\_\_



















It's easy to trip and hurt yourself around the pool. Avoid slips and falls: **Never Run Around the Pool!** 









Inflatable pool toys and water wings are no substitute! No matter if you're at the beach, or out on a boat – you should always make sure to wear a life jacket.

## Circle the correct life-saving devices. Cross out the pool toys.










It's hot out there during the summer! Be sure to drink plenty of water and apply sun block to protect yourself from the sun.





Start








If you get in trouble in the pool, a lifeguard can save you.

# Bearbard

Circle all the hazards in this picture.



Have a great time at the beach, but watch out for hazards like high waves, rough surf, debris, broken glass, or passing boats.







Never swim when it's raining or during a storm. Water attracts lightning. Get out of the water when you see a storm coming.



# FIRANCE MAN

$\preceq$ 1	sun block swimming lessons life jacket storm breath buddy inflatable toys <u>lifeguard</u>
ιU.	Be sure to drink plenty of when playing out in the sun.  Word Bank
1 (	life jackets.  Resure to drink planty of when playing
9.	are no substitute for
8.	Never try to hold your for too long under the water.
7.	Be sure to takebefore going for a swim.
6.	Get out of the water if you see or hear a approaching.
	sun and apply often.
5.	Wear hats and sunglasses for protection from the
4.	Younger kids and inexperienced swimmers should wear a
3.	Use the system – never swim alone!
2.	WALK, don't around pools or near water.
1.	Always swim with a <b>LIFEGUARD</b> on duty.

run



water

### APARERORA

An afternoon spent at a swimming pool or spa is a great way to enjoy time with the family, especially for energetic kids who love the water. Yet it's important for parents and children to always practice water safety.

Safe swimming means adopting critical water safety steps to assure that a great afternoon at the pool doesn't turn into a tragic one. Whether a family is at a residential or public pool or the beach, parents and children can always take additional steps to be safe while having fun.

It's a proven fact that teaching children about water safety saves lives. The "Fun in the Sun for Everyone!" activity book uses simple text, pictures, and activities to help young children understand how to stay safe around the pool, at the beach, or on a boat. Friendly characters teach kids the rules of water safety with tips for safe play and smart water activities.



#### White Can Pondo?

- Go over this book with your child. Do the activities together. Explain everything clearly so that they understand the importance of water safety.
- Supervise children whenever they are around the water even if a lifeguard is present. NEVER drop your kids off at the public pool or leave them at the beach — always have a responsible adult present to supervise.
- Stay within arm's reach of young children. Avoid distractions when supervising children near the water.
- Install barriers and safety covers around home pools or hot tubs. Pool alarms are an option for additional protection.
- For above-ground or inflatable pools, remove access ladders and secure the safety cover when the pool is not in use.
- Remove any structures that provide access to the pool, such as outdoor furniture, climbable trees, or playground equipment.
- Place pool toys that are not in use away from the pool. Toys can attract young children to the pool area.

Basic water safety practices will help everyone have fun in the sun this summer!






<u>B</u>

YOUR NAME HERE

promise to follow all of the water safety rules and ideas discussed in my activity book. I will be smart and do everything that I am supposed to do so that I can stay safe around water. I will also make sure that my friends and family follow the rules of water safety.

**SIGNATURE** 

DATE





# BOULD SUPSAFE CHESTINESS

